#### St. Cecilia's Public School

## Mathematics Worksheet cum Learning Material - 1

#### Class 1

Session: 2020-21

NAME:			

### **KEY POINTS:**

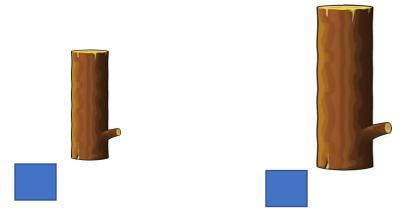
- 1. Worksheet is a tool for revision.
- 2. Ensure retention of concepts already covered.
- 3. Watch the given video <a href="https://youtu.be/keWFudTdTes">https://youtu.be/keWFudTdTes</a>

# **PRE CONCEPTS (Spatial Relationships)**


1. Tick ( $\sqrt{ }$ ) the bigger object and cross (X) the smaller object.




2. Tick  $(\sqrt{})$  the log which is long and cross (X) the log which is short.




3. Tick  $(\sqrt{})$  the animal at the bottom of the stairs and cross (X) the animal on the top.



4.Tick ( $\sqrt{\ }$ ) the bird nearer to the hut and cross (X) the bird farther from the hut.



5. Tick ( $\sqrt{ }$ ) the object which is heavy and cross (X) the object which is lighter.



# **ORAL:**

- a) Revise counting from 1-100. Stress on the changing numbers i.e 19 to 20, 29 to 30 etc.
- b) Develops and uses vocabulary of spatial relationships (top, bottom, big, small, inside, outside, heavy, light, near, far)